

Catalog Number	
Project	Туре

FEATURES & SPECIFICATIONS

APPLICATION — The high performance luminaire is designed for applications where long life, low maintenance, and consistent color rendering are required. Areas with limited accessibility due to fixture location or where heavy traffic makes maintenance difficult are ideal applications such as parking garages, canopy lighting or low bay applications. The traditional design style of the luminaire allows it to be seemlessly integrated into existing systems when necessary.

CONSTRUCTION — The heavy duty housing is constructed of die cast aluminum. The optical assemblies are sealed in place using a silicone gasket for weather tight protection. Each individual LED head can be rotated and locked in 15° increments. The low profile housing is under 4" tall. ETL listed for wet locations (IP64). Additional IP66 rating available upon request.

FINISH — A Super Durable Polyester powder coat finish is electrostatically applied in our state of the art paint facility. Standard colors available: Black, Bronze, US Green, White. Custom colors available upon request.

OPTICAL SYSTEM — Made with a state of the art UV stabilized acrylic high performance refractive optical assemblies that use high transmicity materials to achieve precise photometric distributions. Individual rotating heads are available with Type III and Type V Wide beam configuration. A variety of shielding options are available to customize the light distribution for applications such as ramps or to reduce light pollution from escaping the lighted area.

ELECTRICAL SYSTEM — Available in a high output 4 or 8 LED system in 5000K Cool White (+/- 500K) or 4100K Neutral White color temperatures propagated with Philips Lumileds LUXEON® M LED's. Available with 90-300V 50/60 Hz Class II power supply. LED's rated over 1,478,000 hours (TM21 Calculated L70) at

LTL SERIES

Tetralux Garage Light



25°C ambient temperature at 1400mA operation. Lumen Maintenance >99% at 60K hrs. Optional 0-10V dimming. Built-in surge protection up to 10 kV. Built-in Active PFC Function >95%/Full load. LED Power Supply conforms to UL1310 Class 2 and UL8750 standards and is IP67 rated for wet locations.

MOUNTING — The fixture can be surface mounted over a standard 4" box (provided by others) using the pre-set mounting holes and hardware provided with surface mount option, may be mounted on a 1/2" pendant (ordered separately).

LISTINGS — LED Power Supply listed for wet locations (IP67). LED bricks ETL listed for wet locations (IP64). Meets US and Canadian safety standards. -40°C to 50°C ambient operation.

ORDERING INFORMATION

Choose the bold face options for the appropriate luminaire configuration for your application and enter on the line above each fixture attribute. Accessories may be factory installed, depending on the particular accessory chosen, but still be ordered as a separate line item.

EXAMPLE:

LTL 4 C 2 T5W F 1 BZ

LTL									
SERIES	# OF MODULES	COLOR TEMP/CCT	# LED'S PER MODULE	OPTICS	DRIVE CURRENT	VOLTAGE	FINISH	MOUNTING	OPTIONS
	4 = 4 MOD	N = Neutral White (4100K) C = Cool White (5000K)	1 = 1 LED 2 = 2 LED	T3 = Type III T5W = Type V Wide	F = 1400mA Driver	1 = Multi-Volt ¹	BZ = Bronze BK = Black GR = US Green WH = White SP = Special ²	P = Pendant ³ S = Surface	LTLEB = 2000 Lumen/90 Minute Battery Back-Up DIM ⁴ = Additional Input Ports for 0-10V Dimming IP66 ⁵ = Additional IP66 Fixture Rating (IMS) TLWSFSP-211 ⁶ = Fixture Mount Passive Infrared Motion Sensor (IMS Lenses Below, Ordered Separately) TLWSFSP-L3 ⁷ = 360° lens, maximum coverage 40' diameter from 20' height (IMS) TLWSFSP-L7 ⁷ = 360° lens, maximum coverage 100' diameter from 40' height (IMS)

ACCESSORIES (Order as separate line items)

 PTPM4XX
 Stem 1/2-14 NPS 4"
 PTPM18XX
 Stem 1/2-14 NPS 18"

 PTPM6XX
 Stem 1/2-14 NPS 6"
 PTPM24XX
 Stem 1/2-14 NPS 24"

 PTPM8XX
 Stem 1/2-14 NPS 8"
 S211
 Sliding Adjustable Shield (one)

 PTPM12XX
 Stem 1/2-14 NPS 12"
 S212
 Bending Adjustable Shield (one)

TLWSFSIR-100 Remote Handheld Sensor Configuration Tool for IMS

NOTES

- 1 Multi-Volt is an auto ranging power supply from 90V to 300V input.
- 2 Custom RAL color matching is available. Contact your Techlight sale representative for additional information.
- 3 Pendants and pendant mount accessories sold separately. See Accessories for available options.
- $4\quad \hbox{- Dimming feature must be ordered prior to manufacture of fixture and cannot be field installed.}$
- 5 Additional IP66 rating may not be changed once production has begun on the fixtures.
- 6 -TLWSFSP-L3 or L7 Lens must be ordered along with this sensor.
- 7 -Photo control shield available upon request. Len's must be ordered with IMS option.
- XX Denotes finish of stem (BZ, BK, GR, WH or SP)







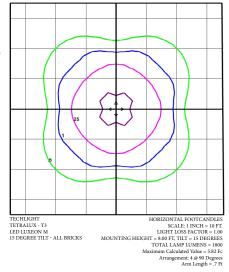
www.techlight.com

PHOTOMETRIC CHARACTERISTICS

IES INDOOR REPORT PHOTOMETRIC FILE NAME: LTL4C2T3F

Type III Optical Assembly 4 Brick, 1400mA, Neutral White

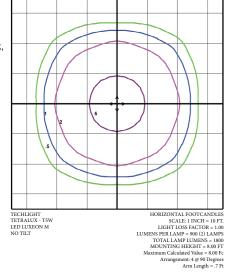
71W LTL Tetralux Color Temperature: 4,100 K



IES INDOOR REPORT PHOTOMETRIC FILE NAME: LTL4C2T5WF

Type III Optical Assembly 4 Brick, 1400mA, Neutral White

71W LTL Tetralux Color Temperature: 4,100 K



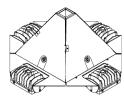
ADDITIONAL FIXTURE ACCESSORIES

PTPM18(xx)



TLXBRDGRD

Bird Guard for Pendant Mounting Pendant



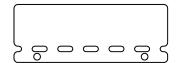
S211

Sliding Adjustable Shield (one)



S212

Bending Adjustable Shield (one)



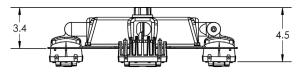
LUMINAIRE CHARACTERISTICS

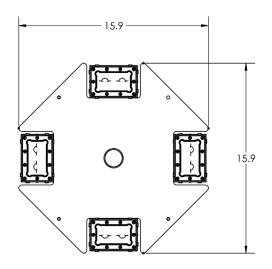
# of	# of LEDs Per	Color Temp	Delivered	System	B50 L70 @	Amperage Draw				
Modules	Brick		TYPE III	TYPE V WIDE	Wattage	25°C	120V	208V	240V	277V
4 MOD	1	NW	3749	3856	37W	> 1.47M	.31 A	.18 A	.16 A	.14 A
4 MOD	2	NW	7292	7500	71W	> 1.47M	.60 A	.35 A	.30 A	.26 A
4 MOD	1	CW	3850	3972	37W	> 1.47M	.31 A	.18 A	.16 A	.14 A
4 MOD	2	CW	7489	7726	71W	> 1.47M	.60 A	.35 A	.30 A	.26 A

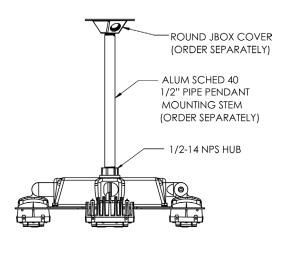


FIXTURE DIMENSIONS

PENDANT MOUNT

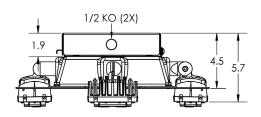


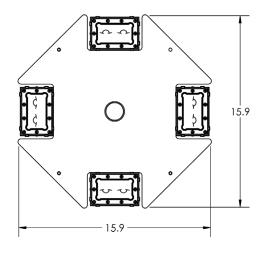


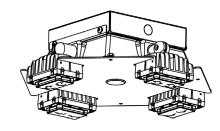


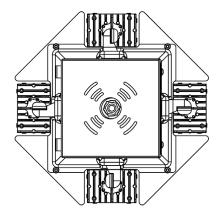
SURFACE MOUNT (MOUNTS TO VARIOUS STD JUNCTION BOXES)

Ceiling Hinged Quick Mount











2707 SATSUMA | DR. DALLAS, TX 75229 | PH: 800.225.0727 | | www.techlight.com